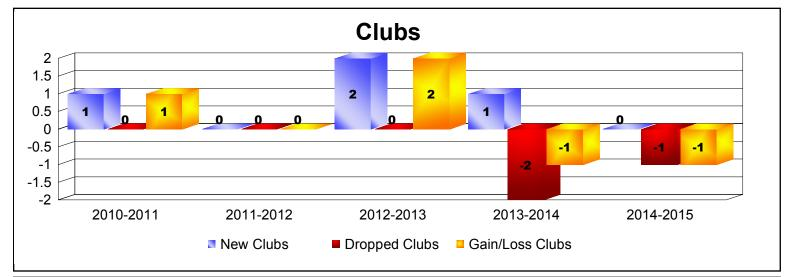
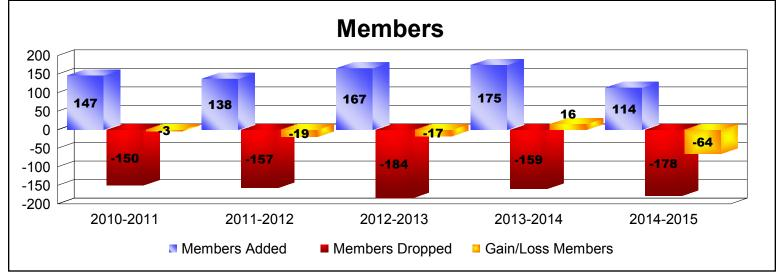
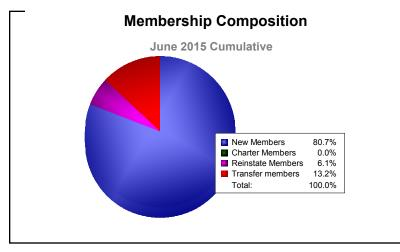
District 103 C

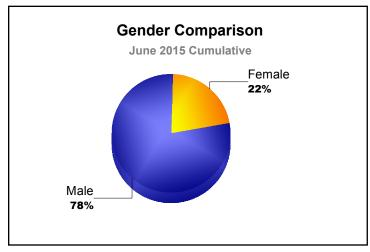
As of June 2015 Cumulative

Year	New Clubs	Dropped Clubs	Gain/ Loss Clubs	New Members	Charter Members	Reinstate Members	Transfer Members	Total Member Added	Total Members Dropped	Gain/ Loss Members
2010-2011	1	0	1	107	21	5	14	147	-150	-3
2011-2012	0	0	0	125	0	3	10	138	-157	-19
2012-2013	2	0	2	96	44	14	13	167	-184	-17
2013-2014	1	-2	-1	134	20	6	15	175	-159	16
2014-2015	0	-1	-1	92	0	7	15	114	-178	-64
Average	1	-1	0	111	17	7	13	148	-166	-17









MBR0065 Page 1 of 1 7/23/2015 9:08:32AM